

# Assessing Teacher Preparation Programs: A Value Added Approach Year 2 Data

George Noell

Louisiana State University and A&M College

Jeanne Burns
Board or Regents & Governor's Office

August 24, 2005

# LOUISIANA'S TEACHER PREPARATION PROGRAMS: FOUR LEVELS OF EFFECTIVENESS

Level 4: Effectiveness of Growth in **NEW** Student Learning

(Value Added Teacher Preparation Program Assessment)





Level 2: Effectiveness of Implementation

(NCATE & PASS-PORT – Higher Education)

**Level 1: Effectiveness of Planning** 

(Redesign of Teacher Preparation Programs)





## **Acknowledgement & Thanks**

#### Multiple Divisions with in Louisiana DE

- Planning, Analysis, and Information Resources
- Student Standards and Assessments

#### Particular Individuals

- Bobby Franklin, Ph.D. & Michael Collier
- Fen Chou, Ph.D.
- Mary Helen McCoy, Ph.D.



# Redesign: How do we know teachers are well prepared?

Emphasis on meaningful assessment: student achievement.

Difficulties of geographic dispersion, instruments, and cost.

Complexity of education.



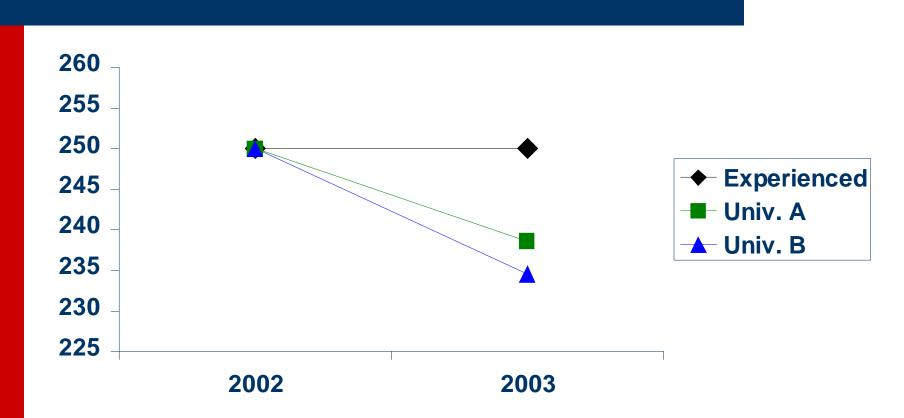
# Leveraging Louisiana's Educational Data to Assess TPP

#### Challenge of unequal classrooms and students

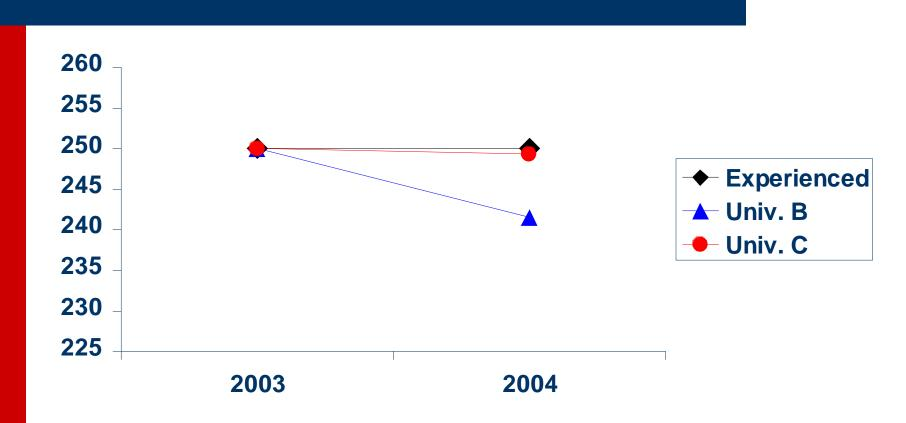
#### Value added approaches

- 1. Predict outcome
- Assess actual outcome
- 3. Identify any patterns in Predicted versus Actual Outcomes
- 4. Act on the results

# 2002-2003: New Teacher Effect LEAP English/ Language Arts) (THIS IS AN ILLUSTRATION, NOT A VALID ASSESSMENT)

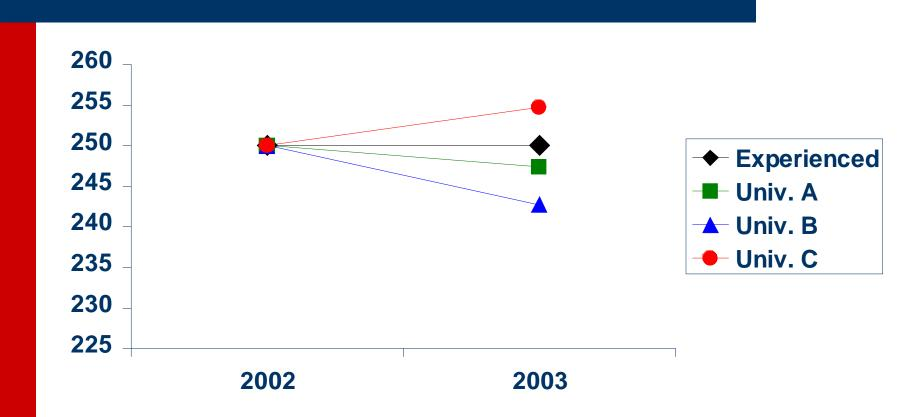


# 2003-2004: New Teacher Effect LEAP English/ Language Arts) (THIS IS AN ILLUSTRATION, NOT A VALID ASSESSMENT)



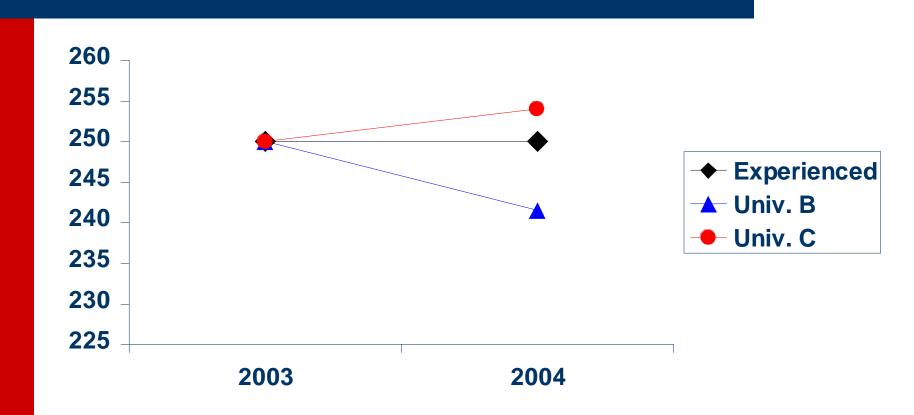
### 2002-2003: New Teacher Effect LEAP Math

(THIS IS AN ILLUSTRATION, NOT A VALID ASSESSMENT)



### 2003-2004: New Teacher Effect LEAP Math

(THIS IS AN ILLUSTRATION, NOT A VALID ASSESSMSENT)





## **Stability Coefficients**

2002-2003 to 2003-2004

.51 to .57



### New Work for 2005-2006

#### Modeling research

#### Variables research

 Family income, parental educational attainment, children in the home, etc.

Teacher mobility analysis

Statewide analysis



## The Possibility

# TEACHER PREPARATION PROGRAM ASSESSMENT THAT IS:

Based on student achievement

Practical and potentially affordable

Uniform across all universities

Can be use to strengthen teacher preparation



### New Work for 2005-2006

#### **Qualitative Research Team**

4 Researchers (Representatives from each university system and private universities)

Understand the connections between the value-added student growth data for grades 4-8, the university preparation of new teachers, and the induction of new teachers in schools.

Help new teachers in pilot schools effectively use data from the value-added study plus appropriate professional development to improve learning in grades 4-8.

Develop simulations that can be used in teacher preparation programs to prepare new teachers in grades 4-8 to analyze their own student growth data and seek professional development that will assist them in improving student learning.



#### **CONTACT INFORMATION**

Jeanne M. Burns burnsj@gov.state.la.us

> George Noell gnoell@lsu.edu